

### **Specification Sheets for Traditional storage** cabinets by Strasser Woodenworks.

#### SPECIFICATION VARIANCES

Dimensions on finished vanities may vary slightly from those shown on these specification sheets due to variability in construction materials.

Our products are engineered to maintain close dimensional tolerances but variability in manufacturing materials can change dimensions slightly (normally within  $\frac{1}{18}$ " but occasionally up to  $\frac{1}{18}$ ").

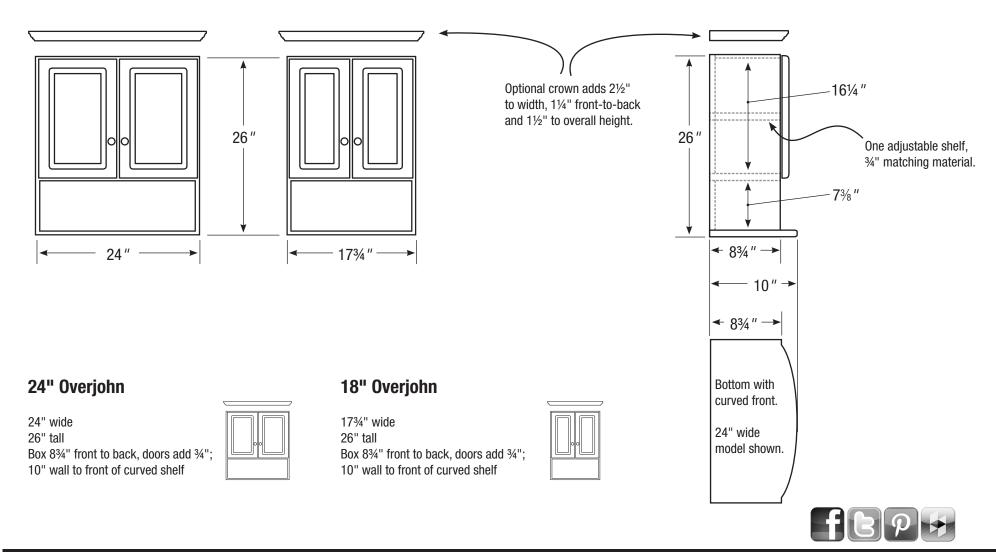
In most applications these slight variations will have no impact upon installation, appearance, or function. However, when planning and finishing a space for a built in vanity, do not frame or finish the space before measuring the actual cabinet!

We can not be responsible for any expenses incurred as a result of the end user or contractor not following this guideline.



#### Traditional storage Overjohns




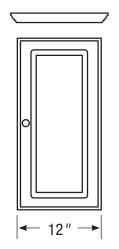


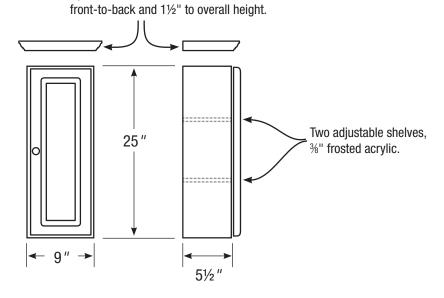


# STRASSER Woodenworks

24"







Optional crown adds 21/2" to width, 11/4"

#### 24" Cubby

24" wide 25" tall Box 5½" front to back, doors add ¾"



#### 18" Cubby

17¾" wide 25" tall Box 5½" front to back, doors add ¾"



#### 12" Cubby

12" wide 25" tall Box 5½" front to back, doors add ¾"



#### 9" Cubby

9" wide 25" tall Box 5½" front to back, doors add ¾"



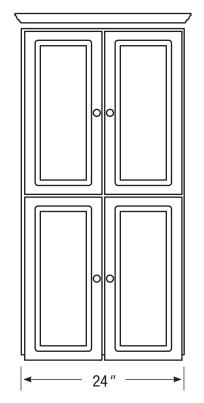


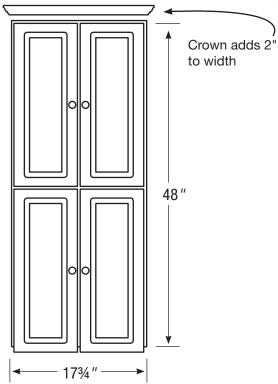
## STRASSER WOODENWORKS

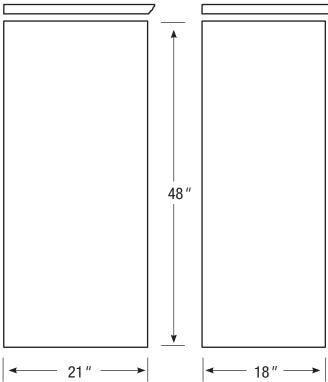
Traditional storage Montlake Linens



Crown adds 11/4" front-to-back







#### 24" Linen Upper

24" wide 48" tall 21" or 18" front-to-back



#### 18" Linen Upper

17¾" wide 48" tall 21" or 18" front-to-back



