

Undermount single-bowl farmhouse kitchen sink K-29825

Features

- Fits minimum 36" apron sink base cabinet.
- 9-1/2" deep single-bowl.
- Apron designed to fit in standard 36" apron-front cabinetry.
- Textured geometric faceted design.
- Matte finish offers rich, dimensional color.
- Solid color throughout the sink.
- Scratch, stain, chip, and thermal-shock resistant.
- Heat resistant up to 750 degrees F.
- Offset drain increases workspace in the sink and storage space underneath.

Material

• KOHLER Neoroc[®] composite is durable and built to withstand day-to-day tasks.

Installation

- Undermount.
- No faucet holes.
- Self-Trimming[®] apron overlaps the cabinet face for easy installation.

Recommended Products/Accessories

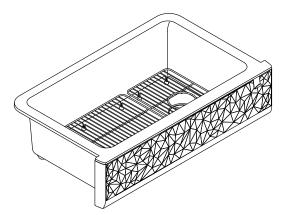
K-8801 Sink Strainer K-8799 Sink Strainer

Optional Products/Accessories

K-11352 Disposal Flange with Stopper K-9000 P-Trap

Included Components

Additional Components: K-26026 Farmhouse kitchen sink towel hook K-30182



Cairn®

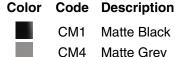
Codes/Standards CSA B45.5/IAPMO Z124

KOHLER[®] Neoroc[®] Sinks Lifetime Limited Warranty

See website for detailed warranty information.

Available Colors/Finishes

Color tiles intended for reference only.



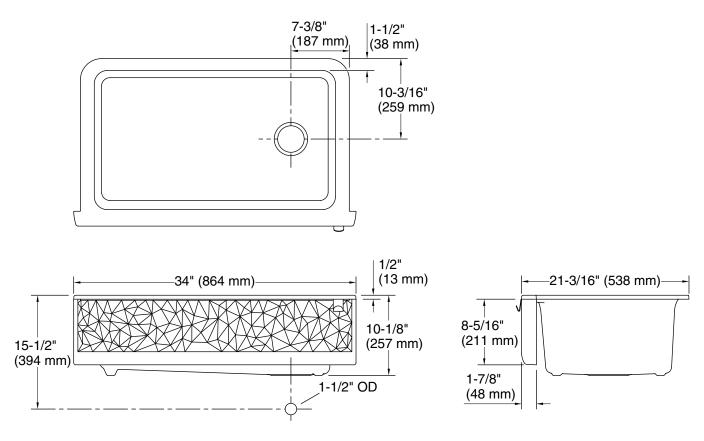
CM1 Matte Black

CM4 Matte Grey





Cairn® Undermount single-bowl farmhouse kitchen sink K-29825



Technical Information

All product dimensions are nominal.	
Bowl configuration:	Single
Min. base cabinet width:	36" (914 mm)
Bowl area (Only):	Length: 28-5/8" (726 mm)
	Width: 15-1/2" (394 mm)
	Bowl depth: 9-1/2" (241 mm)
	Water depth: 9-1/2" (241 mm)
Drain hole:	3-7/8" (98 mm)
Template:	Apron-front, 1400299-7, required, included

Notes

Install this product according to the installation instructions.

NOTICE: Countertop manufacturer or cutter must use the cut-out template provided with the product, or a current one provided by Kohler Co. (call 1-800-4-KOHLER). Kohler Co. is not responsible for cutout errors when the incorrect cut-out template is used.

IMPORTANT! The distance from the top edge of the cabinet to the top of the cabinet door must be at least 9" (229 mm) to install this sink.

