60 x 36 x 72 inches



## **FEATURES**

- Tub-shower
- Textured tile finish
- Ergonomic backrest
- Oval bathing well
- Molded toiletry shelves
- Slip-resistant textured bottom
- Left or right hand drain
- $AcrylX^{TM}$  applied acrylic surface
- Lifetime limited warranty

# **OPTIONS**

- Grab bar reinforcement
- Factory installed assisted care grab bars
- Designer drain, waste& overflow
- Shower Door Series LO516

# AQUATIC ADVANTAGE

- National distribution
- 6 manufacturing facilities
- Private fleet
- Centralized customer service
- Field support

#### **COLOR OPTIONS**

Stock	Upgraded	Premium
White	Almond Linen/Biscuit Bone	Black Mexican Sand Sand Bar Sterling Silver

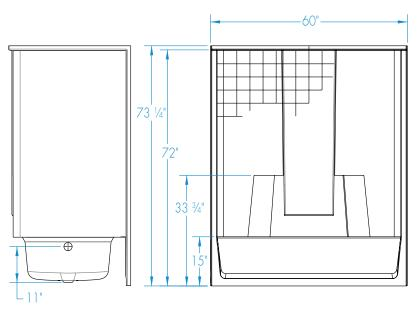


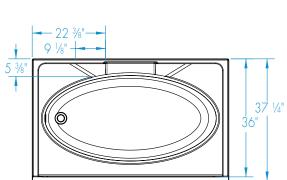




# 2603OCS

 $60 \times 36 \times 72$  inches





FEATURES lbs Dimensional Tolerance ± %". Dimensions needed for site preparation should be measured from the unit. Aquatic assumes no responsibility for preparatory work.

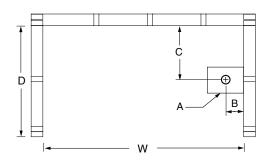
Model #	Material	Wall Finish	Jets	Motor	Controls	Drain	Net Wt.	Pkg. Wt.
Tub-Shower #2603OCS	AcrylX™	Textured Tile	-	=	_	LH or RH	134	139

## **DIMENSIONS**

Specifications	inches
Width: Overall / Net	60
Depth: Overall / Net	37 1/4 / 36
Height: Overall / Net	73 1/4 / 72
Enclosure Opening	56
Skirt Height	15
Drain Rough-In (from Back Wall)	18 1/8
Drain Rough-In (from Side Wall)	2 3/4
Drain: Diameter / Clearance	2 / 1

## FRAMING DIMENSIONS inches

Туре	<b>D</b> Depth	<b>W</b> Width	<b>H</b> Height	Α	В	С
Alcove	37 1/4	60 1/8		Box Out	2 3/4	18 <b>1/8</b>



## SUMP DATA

Top of Drain to Bottom of Overflow	Capacity to Overflow gal	Min. Operating	WIDTH @ centerline		DEPTH @ centerline	
		Capacity — gal	Тор	Bottom	Тор	Bottom
√8	58	-	52	48 ½	28	25 <b>½</b>